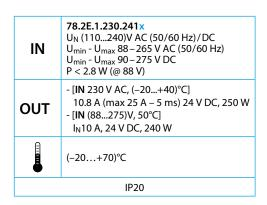
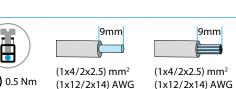
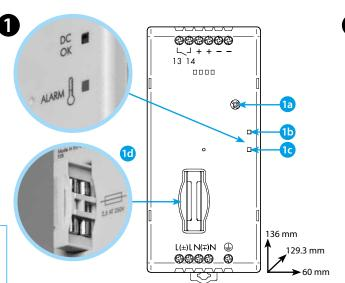


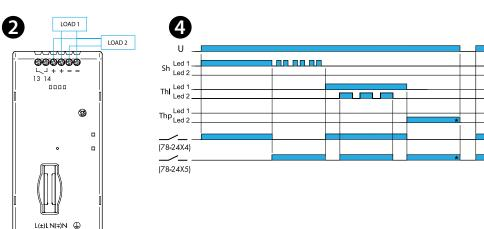


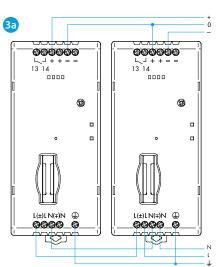
78.2E

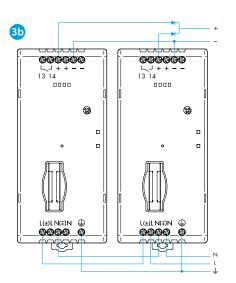




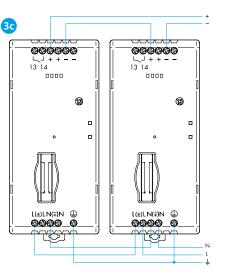


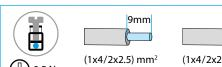






_0000_0_





8



Installation Environmental Conditions

- Open Type Equipment Pollution Degree 2 Installation Environment
- Maximum Surrounding Air Temperature 40°C
- Use 60°C/75°C copper (CU) conductor and wire ranges No. 14-18 AWG, stranded or solid
- The terminal tightening torque of 0.5 Nm

ENGLISH

78.2E

SWITCH MODE POWER SUPPLIE

DIMENSIONS / FRONT VIEW

- 1a Nominal output voltage 24 V DC adjustable between 24 and 28 V
- 1b Green LED: Indication of output status
- 1c Red LED: Thermal protection with warning and alarm
- 1d Fuse protection of input supply (plus spare)
- **2** CONNECTIONS
- **3** WIRING DIAGRAM EXAMPLES
 - 3a Dual connection for a Bipolar supply
 - 3b Parallel connection $(I \le 2 \times I_N)$
 - **3c** Series connection for increased output voltage

LED INDICATION AND FUNCTION

AC/DC Supply

Short circuit

Thermal limit

Thp Thermal protection *(to reset, remove the supply)

Led1 (1b) LED Green

Led2 (1c) LED Red

NOTE

- Efficiency: 93% @ 230 V AC
- Automatic short circuit protection
- Thermal protection with warning and alarm, via LED and auxiliary contact
- Two-stage power conversion with active PFC (Power Factor Correction)
- Fuse: 3.15A-T
- 78.2E.1.230.2414: Positive safety logic contact. Make output contact opens if the relay detects an error.

This version is suitable, for example, for signalling to a remote PLC all those alarms representing a service interruption of the power supply output

- 78.2E.1.230.2415 Pre-alarm contact.

The NO contact (13-14) closes when an anomaly happens (short circuit, thermal limit, thermal protection)

- The product can be used without particular wiring requirements, but, to ensure compliance with EN 61204-3: 2019, the length of the connection cables between the output terminals and the load must not exceed 30 m

