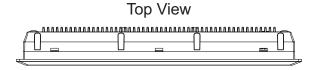
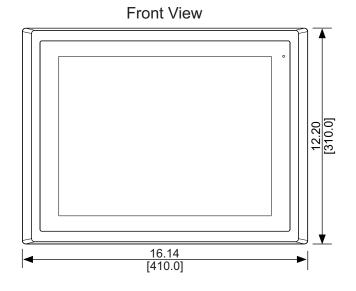
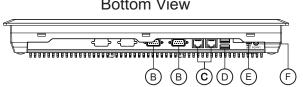
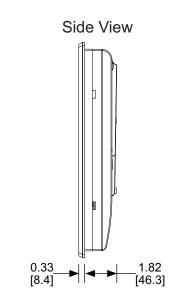
Dimensional Outline: OMI6815A



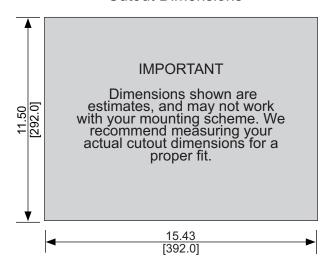


Rear View 15.36 [390.0] **Bottom View**





Cutout Dimensions



Dimensions are in inches [mm]

- A Power Connector
- © Ethernet Ports
- **E** SW Connector
- F Line Out

- **B** Com Port DE9P
- D USB 3.0 Ports

Maple Systems Inc., 808 134th Street SW, Suite 120, Everett, WA 98204-7333 • www.maplesystems.com