

Westermo i-line

Westerno

1

2-Channel Ethernet to Fibre Media Converter

MCI-422, MM/SM

Simple automation connectivity solution

- Dual channel media converter/switch
- 2 × 10/100TX, 2 × 100FX ports (single & multimode solution)
- DIP switch configured as dual channel converter or switch
- **III** Designed for easy industrial installation
 - DIN rail mount
 - Dual 10 to 60 VDC power supply
 - Fault relay alarm
- **III** Operation within industrial environments
 - -25 to +75°C (-13 to +167°F) operating temperature
 - IP 30 Aluminium case
 - Supports 1.5 KV Hi-Pot isolation protection

III Easy configuration and use

- DIP switch fault contact configuration
- No user set up required
- Simple LED indicators

CE

The MCI-422 is a simple and cost effective Ethernet device suitable for use in a wide range of factory and building automation applications. The device can be used as either a switch or a dual channel converter. Two models are available – The SC2 for use on up to 2 km (1.24 mi) of multimode fibre and the SC30 for single-mode applications up to 30 km (18.6 mi).

The unit is designed for DIN rail mounting into industrial cabinets allowing simple Ethernet connections to be established between PLCs, I/O units, drives, inverters and HMIs. The dual power input makes the unit ideal in these types of application and the fault relay can be connected to an I/O unit to provide simple network management.

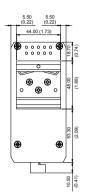
Designed to work in industrial environments with its IP 30 Aluminium housing and a wide temperature specification the MCI-422 is an ideal automation solution,

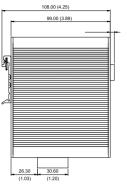
The MCI-422 is easy to use, simply connect power to the screw terminals and plug in your RJ-45 cables. If you plan to use the fault contacts a DIP switch allows configuration whilst LEDs provide simple diagnostics if required.

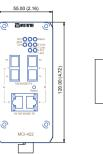
Ordering Information		
Art.no	Description	
3624-0100	Westermo MCI-422-MMSC2, Multi-mode 2 km 2 km distance, 50~62.5/125 µm Multi-mode Fibre cable	
3624-0110	Westermo MCI-422-MMSC30, Single-mode 30 km 30 km distance, 8~10/125 µm Single-mode Fibre cable	
3125-0001	PS-30, Power supply, DIN mounted (Acessories)	

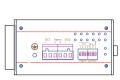
Specifications MCI-422, MM / SM

Dimensional drawing









Dimensions (W \times H \times D)	55 mm x 120 mm x 99 mm
Weight	550 g
Ingress protection	IP 30
Mounting	DIN-rail mounting

Environmental conditions			
Operating temperature	-25 to +75°C (-13 to +167°F)		
Storage & Transport temperature	-40 to +75°C (-40 to +167°F)		
Power			
Operating voltage	10-60 VDC		
Rated voltage	24 VDC		
Power consumption	6 W @ 24 VDC		
Interfaces			
Ethernet	2 × RJ-45, 10 Mbit/s or 100 Mbit/s		
Fibre	1 × SC Fibre, 100 Mbit/s		
Digital Output	1 x Dry Relay Output with 1A @ 24 VDC ability		
Protocols and Functionality			
Ethernet Technology	IEEE 802.3 10Base-T, IEEE 802.3u 100Base-TX, IEEE 802.3u 100Base-FX, IEEE 802.3x Flow Control and Back Pressure		
Switch Technology	3.2 Gbit/s Store and Forwarding Technology		
System forwarding	1.19 Mega packets per second, 64 bytes packet size. (Switch Mode); 14880 pps for 10Base-T, 148810 pps for 100Base-TX/ FX		
MAC Address	1K MAC address entries with automatic learning and aging (Switch Mode only)		
Packet Buffer	512 kbits shared memory		
Forwarding Technology	Store and Forward		
Link lose forward	Supports Bi-directional Link Loss Forwarding function (Converter mode only)		
Operating Modes	Switch Mode: data exchange on 4 ports (Channel A, B exchange) Converter mode: data forwarding on independent channel (A, B)		
Agency approvals and standards compliance			
EMC	EN 61000-6-2, Immunity industrial environments		
	EN 61000-6-4, Emission industrial environments		
Shock & Vibration	IEC 60068-2-6, IEC 60068-2-27, IEC 60068-2-32		

